

# **TEX**Ultrasound System



# **Changing Your Perspective**

Inspired by the increasing clinical demands of today's healthcare environment, the touch-based TE X Ultrasound System adopts advanced technologies and integrates them into an innovative, accessible, and patient-centered solution. The technology-rich TE X Ultrasound System gives clinicians access to market-leading artificial intelligence (Al)-powered Smart Tools, an ergonomically designed system, and proprietary software-based beamformer Zone Sonography Technology<sup>+</sup> (ZST<sup>+</sup>). By incorporating these elements, the TE X provides clinicians access to advanced diagnostic data, the ability to adapt to the various clinical scenarios in Point of Care, and best-in-class imaging to help them provide a higher standard of care.

# **Your Experience Reinvented**



Page 2 - TE X Ultrasound System

# **Innovation Redefined**

The TE X Ultrasound System offers a comprehensive suite of software features, including automation, advanced AI, and educational tools to streamline clinical workflows and enhance exam consistency.



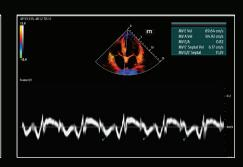
**AutoEF Plus** 

Real-time Ejection Fraction Assessment



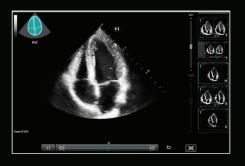
### **Smart TTQA**

Automated Tissue Tracking Quantitative Analysis



### **Auto DFR**

Automated Diastolic Function Ratio Assessment



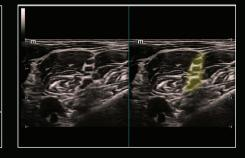
## **Smart Echovue**

Educational Tool for Automated Cardiac Plane Recognition and Guidance



## **Smart Fluid Management**

Automated VTI, IVC, and B-Line Analysis



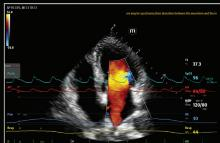
## **Smart Nerve**

Educational Tool for Auto Recognition and Visualization of Nerve Bundles



### **Smart FHR**

Automated Fetal HR Assessment in Real-time



# iScanHelper

On-board educational tool providing guidance for a variety of clinical exams and procedures



### X-Pilot

Guided Application-oriented Workflow for Shock and Trauma

# **Versatility Reimagined**

Today's healthcare environments require solutions that can adapt to ever-changing clinical scenarios. The TE X includes an industryfirst wireless transducer that connects to the TE X System or used independently with a mobile device.



# Reliable Partner

# **Living Technology**

Living Technology<sup>™</sup> is a continually evolving software-based approach to providing our customers with easily upgradeable enhancements made possible by our core imaging technologies. These upgrades secure product investment protection by ensuring that Mindray Ultrasound Systems remain at the cutting-edge of imaging performance throughout their entire life cycle.

# Standard warranty\* includes:

# Five years of coverage for:

- Main system and parts, and technical phone support Monday-Friday, 8:30 AM-8:30 PM ET (excluding U.S. holidays)
- Standard transducers (normal wear and failure)
- Software performance updates with Living Technology

## One year of coverage for:

 Specialty transducers including, but not limited to, TEE and 4D transducers

\* Standard five (5) year warranty is available for systems purchased directly from Mindray North America. Warranties for systems purchased from Mindray authorized agents can vary.







#### **Mindray North America**

800 MacArthur Blvd., Mahwah, NJ 07430

Tel: 800.288.2121 Support: 877.913.9663 Fax: 800.926.4275 www.mindray.com